PLACE VALUE Mystery Pictures

CREATED BY SHELLEY GRAY Place Value Mystery Picture **CLUES** Place Value Mystery Picture D CLUES Shade these boxes BLACK: 5 tens, 5 ones Place Value Mystery Picture Shade these boxes BLUE Shade these boxes YELLOW 5 tens. I one Half and Half Boxes:

20 engaging "tens and ones" math station activities

About This Resource:

Place value doesn't have to be boring! Your students are going to love this set of 20 place value mystery pictures!

Students read a clue and shade the corresponding box. For example, if a student is supposed to use blue to shade 2 tens, 4 ones, he will shade the number 24 blue.

This is fantastic practice for understanding place value AND using a hundred chart!


This set of place value mystery pictures includes TWENTY pictures in all. Some of the most popular ways to use these are:


- as a stand alone math station
- to leave for a substitute teacher
- as an early finisher activity
- as a math warm-up at the beginning of class

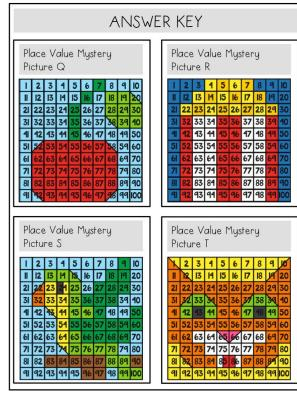
• as a bell ringer activity as students come into the classroom in the morning




You'll receive ALL of these mystery picture activities!




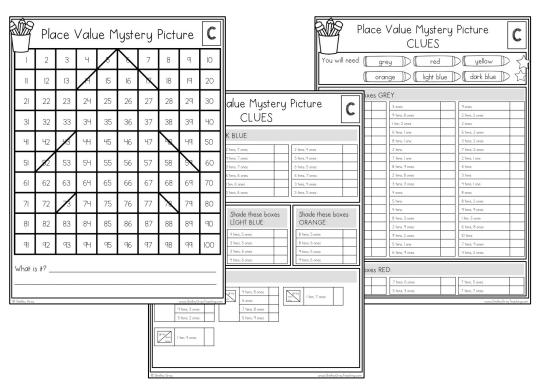




That's TWENTY
Math Station
activities!







Easy-to-follow instructions for each mystery picture

Place Value Mystery Picture

B

