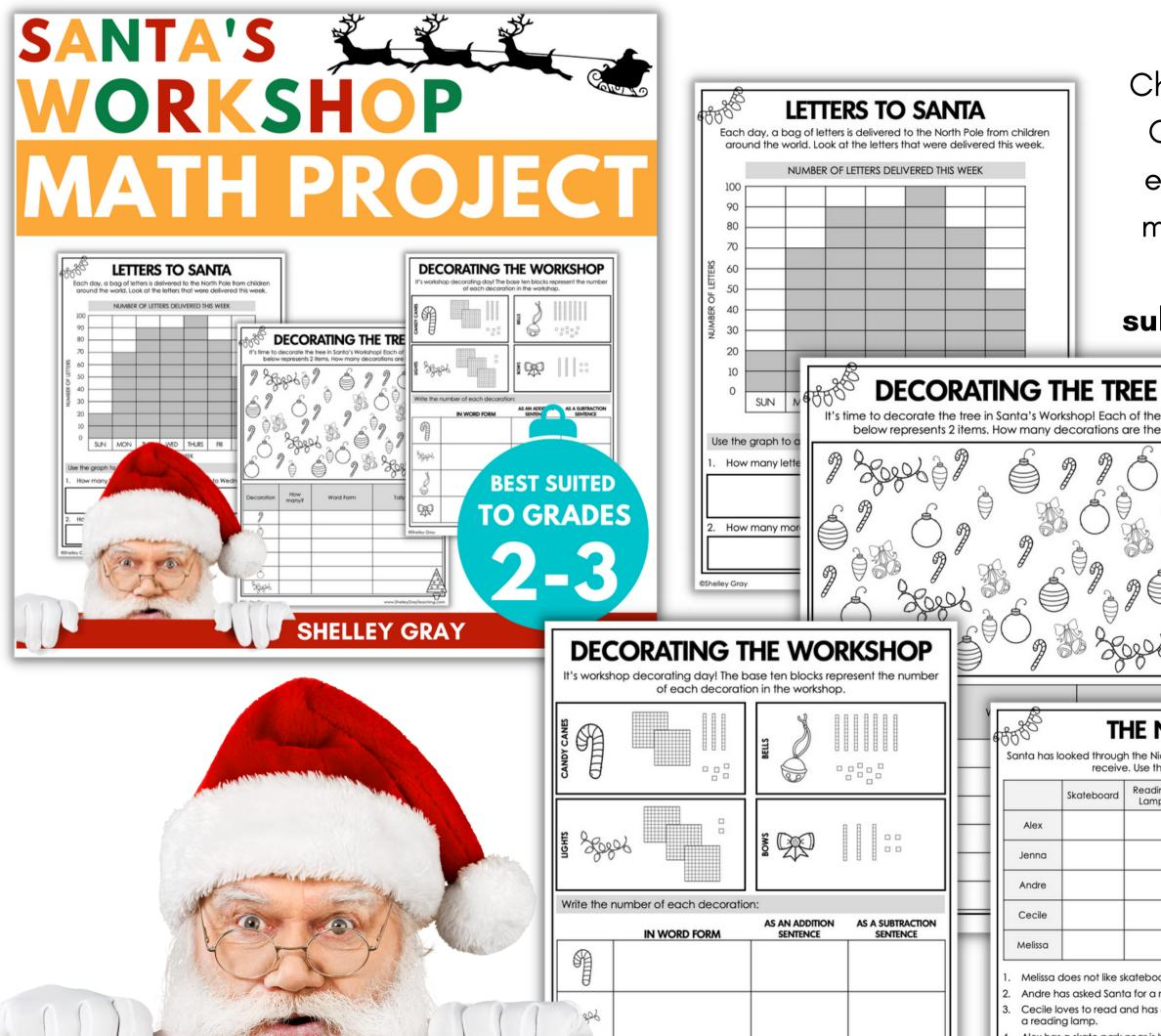
# **This Christmas** Bundle includes fun, festive, and rigorous resources to keep your students begging for more this December!



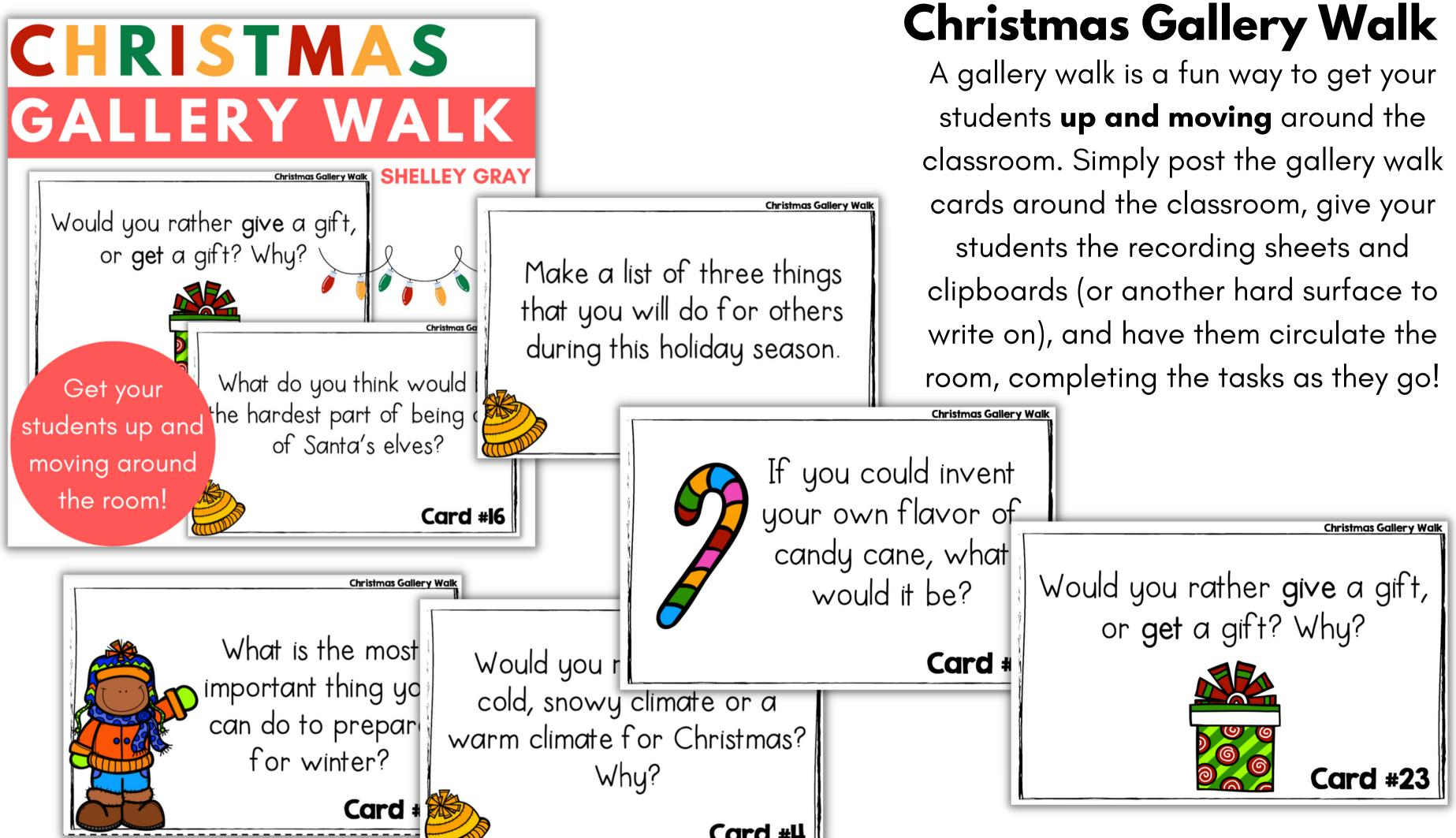
## **Christmas Math Project**

Christmas Math has never been so much fun! This Christmas Math Project will keep your students engaged and begging for more throughout the month of December, as they complete relevant, meaningful, and FUN tasks using **addition**,

### subtraction, graphing and data interpretation,

### time, logic, and so much more!

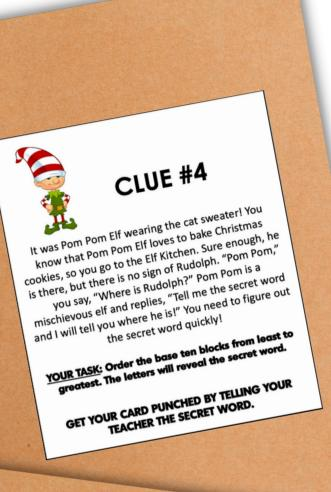
e pictures ere?	Each array represents the number of toys. How many are there?	
	Image: Section of the sectio	kes.
NICE L ice List and de he clues to figu ing Toy Tow Truck	ecided what each child will ure it out. 20+12 50+20 20+15 9+9 1+1 85+10 50+15 18+7 20+5	
arding. reading lamp		



## WHERE'S **RUDOLPH?** ESCAPE R









CLUE #1

You run to Santa's Workshop and ask Rudolph's friend, Snowflake Elf, if she has seen Rudolph. She replies, "I just saw him this morning! He was having a snowball fight over by the wood shack!" You run over to the wood shack to see if there is any sign of Rudolph

YOUR TASK: Order the arrays from least (smallest) to greatest (largest). Then flip over the array cards to reveal the secret message

GET YOUR CARD PUNCHED BY TELLING YOUR TEACHER THE SECRET MESSAGE.

Oh no! It's Christmas Eve and Rudolph is missing! This can't be! Without Rudolph, the sleigh cannot fly and Christmas will be ruined! Can you help find him? Your students will work together as a team, cracking codes and solving clues as they go. This is a **high-energy**, high-engagement activity that will encourage teamwork and cooperation.





### **Christmas Escape Room**

Ready to simplify and take your Christmas math to the next level this year?



